

NOVOHALL Rotary Sensor Non-contacting RSC-2800 SSI Industrial





Special Features

- Non-contacting, magnetic technology
- Measuring range 360°
- Available with push-on coupling or marked shaft
- Simple mounting
- Protection class IP54, IP65, IP67
- Long life
- Very small hysteresis
- High resolution 12 bits
- Linearity < ±0.5 %
- Other configurations see separate data sheets

Applications

- Manufacturing Engineering (textile machinery, packaging machinery, sheet metal and wire machinery)
- Automation technology
- Medical engineering

The RSC-2800 sensor utilizes a contactless magnetic measurement technology to determine the measured angle. Unlike conventional Hall sensors, the orientation of the magnetic field is measured. The position information corresponding to the angular position is transmitted via a variety of analog and digital interfaces (see separate data sheets).

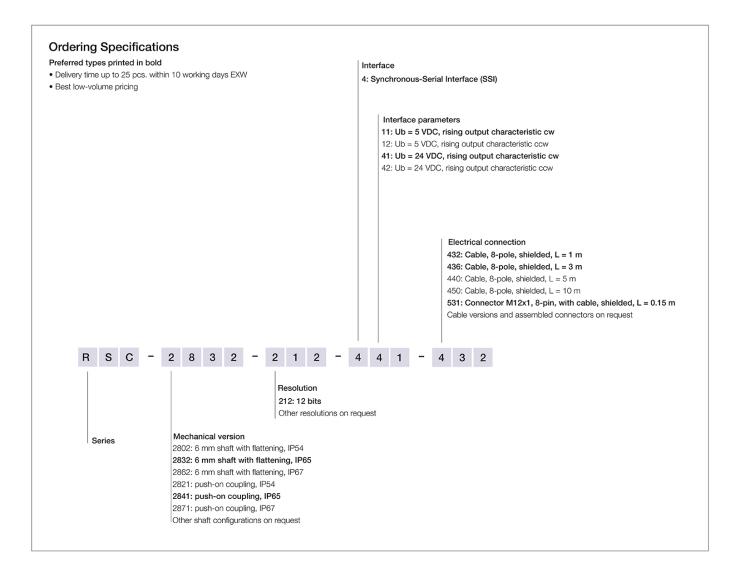
The housing is made of a special high grade temperature-resistant plastic material. Elongated slots allow simplicity in mounting together with ease of mechanical adjustment.

Three shaft options are available, including a push-on coupling option that ensures fast and simple installation.

Description			
Material	Housing: high grade, temperature resistant plastic PPS-GF40/SF50		
	Shaft: stainless steel, X8CrNiS18-9 1.4305		
Mounting	With 2 screws M4 and washers		
Max. fastening torque	max. 180 Ncm		
of mounting screws			
Bearing	Sintered bronze bushing		
Electrical connection	Cable 4x 2x 0.25 mm² (AWG 24), TPE, shielded / Connector M12x1, A-coded with cable L = 0.15 m		
Mechanical Data			
Dimensions	See dimension drawing		
Mechanical travel	360° continuous		
Permitted shaft load	20 N (axial / radial)		
static or dynamic			
Torque	0.15 Ncm (IP54), 0.5 Ncm (IP65), 1.0 Ncm (IP67)		
Weight (w/o connection)	approx. 50 g		

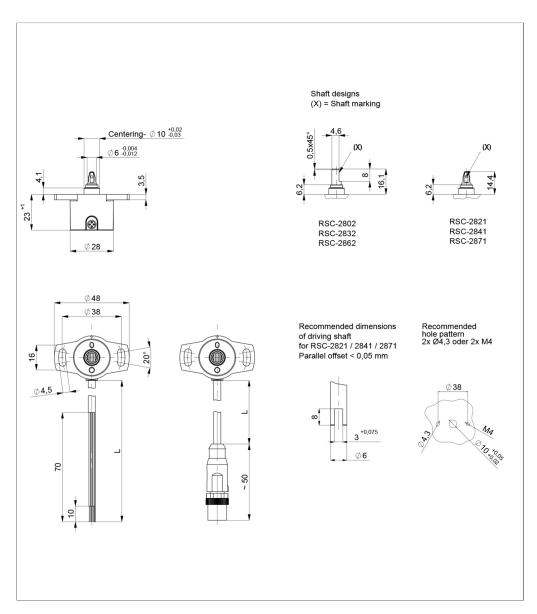


Ordering Specifications





Drawing



CAD data see www.novotechnik.de/en/download/caddata/



When the marking of the shaft is pointing towards the electrical outlet, the sensor output is near the electrical center position.



Technical Data

Туре	RSC-28212-41	RSC-28212-44		
	Supply voltage 5 VDC	Supply voltage 24 VDC		
Measuring range	360°			
Protocol	SSI 13 bits (12 bits data + 1 stop bit)			
Coding	Gray			
Inputs	RS-422 compatible, CLK lines via optocoupler galvanically i	solated		
Monoflop time (tm)	16 µs			
Update rate (internal)	2 000 kHz			
Resolution (across 360°)	12 bits			
Independent linearity	typ. ±0.5 %FS			
Repeatability	≤ ±0.2°			
Hysteresis	≤ ±0.7°, lower hysteresis on request			
Temperature error	±0.375 %FS			
Supply voltage Ub	5 VDC (4.5 5.5 VDC)	24 VDC (18 30 VDC)		
Current consumption w/o load	typ. 27 mA	typ. 10 mA		
Polarity protection	yes (supply lines)			
Short circuit protection	yes (all outputs vs. GND and supply voltage)	yes (all outputs vs. GND)		
Ohmic load at outputs	≥ 120 Ω			
Max. clock rate	1 MHz			
Insulation resistance (500 VDC)	≥ 10 MΩ			
Environmental Data				
Max. operational speed	800 rpm			
Vibration IEC 60068-2-6	20 g, 5 2000 Hz, Amax = 0.75 mm			
Shock IEC 60068-2-27	50 g, 6 ms			
Protection class DIN EN 60529	IP54 / IP65 / IP67			
Operating temperature	-40 +85°C			
	-25 +85°C (connector M12)			
Life	> 50 Mio. movements (mechanically)			
Functional safety	If you need assistance in using our products in safety-related systems, please contact us			
MTTF (IEC 60050)	148 years	104 years		
EMC Compatibility				
EN 61000-4-2 ESD (contact/air discharge)	4 kV, 8 kV			
EN 61000-4-3 Electromagnetic fields (RFI)	10 V/m			
EN 61000-4-4 Fast transients (burst)	1 kV			
EN 61000-4-6 Cond. disturbances (HF fields	s) 10 V eff.			
EN 55016-2-3 Radiated disturbances	Industrial and residential area			

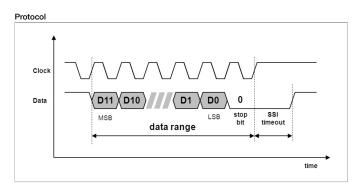
Connection Assignment

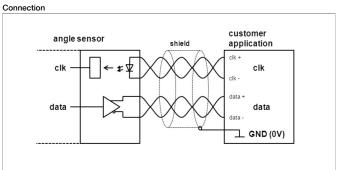
Signal	Cable	Connector
	code 4	code 5
Supply voltage Ub	WH	Pin 1
GND	BN	Pin 2
CLK -	GN	Pin 3
CLK +	YE	Pin 4
Data -	GY	Pin 5
Data +	PK	Pin 6
Do not connect	BU	Pin 7
Do not connect	RD	Pin 8
	Connect cable shielding to GI	ND





Technical Data

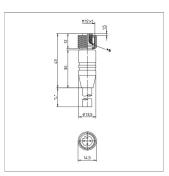


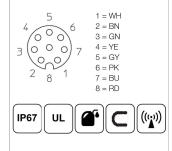




Connector System M12







EEM-33-86/90/92

M12x1 Mating female connector, 8-pin, straight, A-coded, with molded cable, shielded, IP67, open ended

Plug housing PA PUR, \emptyset = max. 8 mm, -25 ... +80°C (moved) -50 ... +80°C (fixed)

Lead wires PP, 0.25 mm²

P/N Type Length
400005629 FFM.33.86 2 m

P/N	Type	Length	
400005629	EEM-33-86	2 m	
400005635	EEM-33-90	5 m	
400005637	EEM-33-92	10 m	

Protection class IP67 DIN EN 60529

Protection class IP68 DIN EN 60529



Very good Electromagnetic Compatibiliy (EMC) and shield systems



Very good resistance to oils, coolants and lubricants



Suited for applications in dragchains



UL - approved



IP68



Connecting Options on request



M12 connector

- Customized lengths
- 3-, 4-, 6- and 8-pole versions
- Protection class IP68
- Ordering codes of standard versions see ordering specifications



Molex Mini Fit jr.

- Customized length and lead wires
- 3-, 4- and 6-pole versions
 On request



Tyco AMP Super Seal

- Pin- and bushing housing
- Customized lengths
- 3-, 4- and 6-pole versions
- Protection class IP67
- On request



- Molex Mini Fit jr.

 Customized length and lead wires

 3-, 4- and 6-pole versions



Deutsch DTM 04

- Pin- and bushing housing
 Customized lengths
 3-, 4- and 6-pole versions

- Protection class IP67
- On request



ITT Cannon Sure Seal connector

- Customized lengths
- 3-, 4- and 6-pole versions



- Protection class IP67



Novotechnik Messwertaufnehmer OHG P.O.Box 4220 73745 Ostfildern (Germany) Horbstrasse 12 73760 Ostfildern (Germany) Phone +49 711 4489-0 Fax +49 711 4489-118 info@novotechnik.de www.novotechnik.de



© Sep 6, 2019